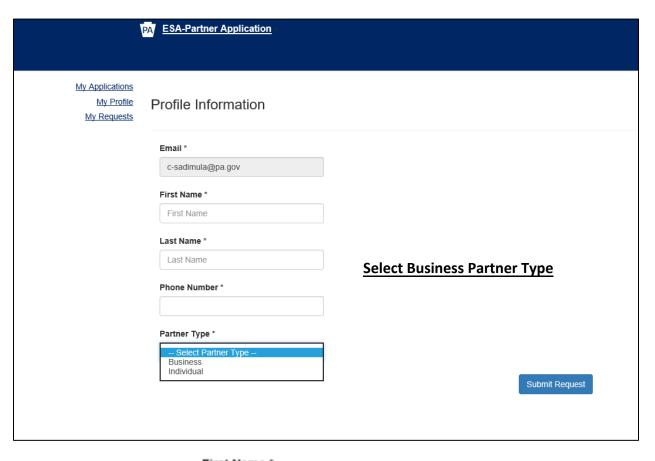

CREATING YOUR PROFILE FOR PARTNER PORTAL



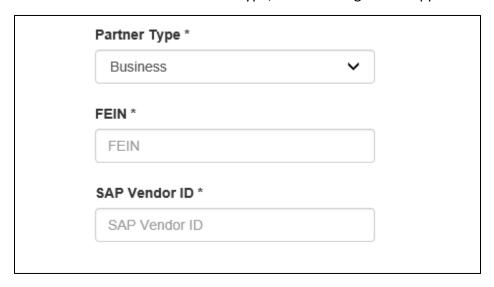
	First Name *			
	First Name			
Enter your first name in the		field.	field.	
	Phone Number *			
Enter your phone number in the		f	ield.	



Select your partner type from the choose **Business**

pulldown. You MUST

Please chose the Business Partner Type, the following screen appears:



You are required to enter your business' FEIN and SAP Vendor ID numbers as shown. Both numbers should reflect the organization's profile from Electronic Single Application (https://www.esa.dced.state.pa.us) where the grant application was entered. Please contact your Grant Program manager if you are unsure about your organization's profile.

NOTE: The asterisk (*) denotes a required field.

ALL ACCOUNTS ASSOCIATED WITH PEMA-ADMINISTERED GRANT USING THE PARTNER PORTAL ARE **BUSINESS** ACCOUNTS. THEREFORE, INDIVIDUAL ACCOUNT TYPE **SHOULD NOT** BE CHOSEN.

After initial registration or log in, please contact shehockenb@pa.gov or 717-651-2013 to request access to applications.